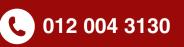
# JANUARY **2024**



# KCS DISTRIBUTORS

Disposable Vape Wholesalers

## **Company Profile**



kcsdistributors.com

+277 8245 2932



### TABLE OF CONTENTS

INTRODUCTION

| WORLDWIDE MARKET INSIGHT     | 04 |
|------------------------------|----|
|                              |    |
| SOUTH AFRICAN MARKET INSIGHT | 05 |
|                              |    |
| BRAND CATALOG                | 06 |
|                              |    |
| CONTACT US                   | 07 |

03

### **INTODUCTION** About KCS Distributors

KCS Distributors stands at the forefront of wholesale distribution, meticulously selecting leading global brands. Our portfolio showcases only the finest brands from across the globe, each acclaimed for their exceptional quality.

*"WE PRIDE OURSELVES ON EXCEPTIONAL CUSTOMER SERVICE AND COMPETITIVE PRICING"* 

WHETHER YOU'RE LOCAL OR GLOBAL, KCS DISTRIBUTORS IS DEDICATED TO ELEVATING YOUR VAPING EXPERIENCE WITH EXCELLENCE AT EVERY STEP

From our strategic location in South Africa, we cater to a diverse clientele. Offering seamless national distribution as well as efficient international shipping solutions.

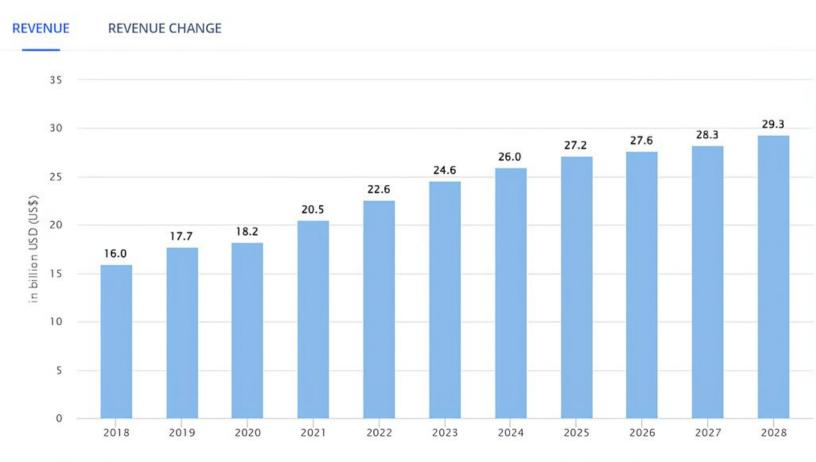
Our competitive pricing model is designed to give you the best value, while our commitment to outstanding customer service ensures that your orders are processed and delivered with remarkable speed.

### MARKET RESEARCH WORLDWIDE MARKET INSIGHT

The global disposable e-cigarettes market size was valued at USD 5.7 billion in 2021 and is expected to expand at a compound annual growth rate (CAGR) of 11.2% from 2022 to 2030.

The growing demand for non-tobacco products owing to rising health concerns among consumers is expected to drive the market during the forecast period.

According to an article published by National Library of Medicine, in February 2022, the use of disposable e-cigarette among young adults in the U.S. increased to 50.2% from a former base line of 22.1%. Such data suggest a positive outlook for the growth of the industry.

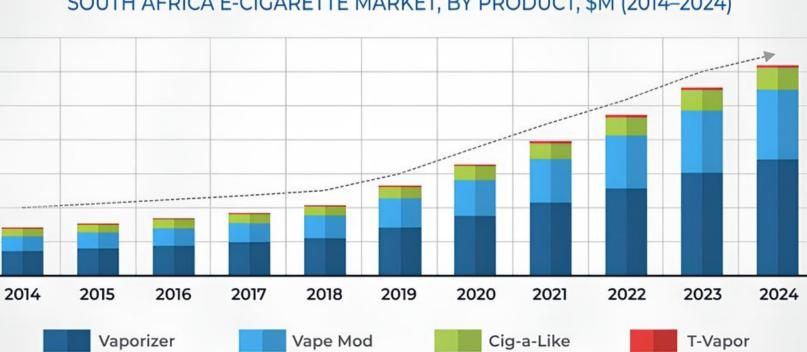


Notes: Data shown is using current exchange rates and reflects market impacts of the Russia-Ukraine war.

### **MARKET RESEARCH SOUTH AFRICAN MARKET INSIGHT**

- In South Africa, the revenue in the E-Cigarettes market is projected to reach US\$0.7bn in 2024.
- This market is expected to experience an annual growth rate of 2.52% (CAGR 2024-2028).
- In terms of per person revenues, in South Africa generates US\$13.47 units of revenue per individual in 2024.





#### SOUTH AFRICA E-CIGARETTE MARKET, BY PRODUCT, \$M (2014-2024)

# **BRAND CATALOG**

# ELFBAR

#### ELF BAR

- 1500 Puff
- 2500 Puff
- LB5000
- BC10,000

### NASTY BAR

• 8500 Puff

### MONSTER BAR

• 6000 Puff

### VOZOL

- Star 4000
- Star 6000
- Gear 7000
- Gear 10,000

### VAPES BAR

• 3500 Puff

### POP HIT

- Mini 1200 Puff
- 6000 Puff
- 8000 Puff (Kadobar)





**NASTY**<sup>§</sup>

# vozol

# VAPE (°°





